Statistical Commission
Thirty-ninth session
26 - 29 February 2008
Item 3(c) of the provisional agenda
International Comparison Programme

Background document Available in English only

Report of the Friends of the Chair on the International Comparison Programme

Prepared by Statistics Norway

Table of contents

Introduction	3
ICP - Regular survey	4
Results - Regular survey	5
Questionnaire - The ICP 2005 experiences, regular survey	21
ICP – Ring Comparison Survey	46
Results – Ring comparison survey	47
Ouestionnaire - The ICP 2005 experiences, Ring comparison survey	53

Introduction

The Friends of Chair have conducted two surveys:

- The regular ICP survey covering all countries participating in the regular ICP 2005 round.
- The Ring ICP survey covers countries taking part in the Ring comparison.

Both surveys have focus on governance as experienced during the various process steps and stages.

The groups are divided into the following colours:

All countries	ICP-group; i.e. countries excl. Eurostat / OECD	Eurostat / OECD
---------------	---	--------------------

ICP - Regular survey

Experiences from the ICP 2005 - survey background

The regular FOC survey covers all countries participating in the regular ICP 2005 round. The survey has focus on governance as experienced during the various process steps and stages.

Population

The survey population encompasses all 147 countries participating. The ICP programme covers 6 regions - number of countries participating given in parenthesis: Africa (48), Asia-Pacific (23), Western Asia (11), Latin America (10) and CIS (10). The Eurostat/OECD group (45) has for decades been organised outside the ICP programme.

The first five regions (ICP group) are under the auspices of the ICP programme and managed from the Global Office located in the World Bank. Regional agencies - being part of the governance structure - have the responsibility for the intra regional coordination - support to participating countries.

Response

By end October 77 countries have replied. Of these, 33 have participated in the Eurostat / OECD region, 15 from Asia-Pacific, 3 from Latin America, 19 from Africa, 3 from Western Asia and 4 from CIS. Most all large countries (population and economy) have responded.

Measured in number of countries, the total response rate is 53 per cent. For the ICP group in total the rate is 44 per cent. There are regional variations ranging from the Asia-Pacific rate of 65 per cent to the CIS and Latin America rates both at 30 per cent. The Eurostat/OECD rate is 73 per cent. Bearing in mind the type of survey the overall response rate is good.

68 of the countries responding have participated on the basis of a full GDP coverage while 9 participates in the consumption part only or on a test basis.

A first deadline for responding was late in July. This constituted the basis for the preliminary results presented for the Friends of Chair group in Lisbon. Based on a reminder the response rates have increased towards mid-October which is the second deadline. Although one could have wanted a larger response it should be concluded that the overall response is fairly acceptable bearing in mind the type of survey.

The survey administration - experiences

The first round ending by mid of August was fully administered by the UN. A remarkable job has been done in translating the questionnaire from English into two other languages (Spanish and French). Credits should also be given for handling the survey administration in the first round. All countries should have received the questionnaire either at the address of the general directors office or to the national coordinator.

In the second round when reminding, the questionnaire was in large sent out using the same addresses. An additional job was done at searching direct email addresses to the coordinators.

Background information on results

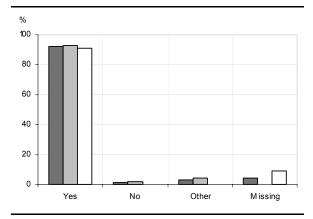
Each graph presents results for countries participating in the ICP group, in the OECD/Eurostat group and a grand total. A special focus in the regular survey has been on the ICP group. This is seen from the questionnaire (see enclosed) being designed having focus on the components, the stages and the tools used in the ICP survey program. For most subject areas these should also be relevant for countries participating in the OECD/Eurostat group. When it comes to subjects concerning the ICP ToolPack and Housing only the ICP group results are presented.

Results - Regular survey

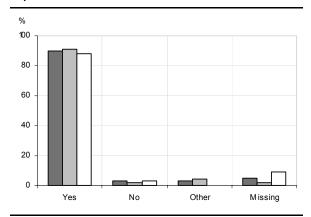
The ICP 2005 experiences

Premises for participation in future ICP surveys

1 Are you satisfied with the 2005 ICP round in which you participated?

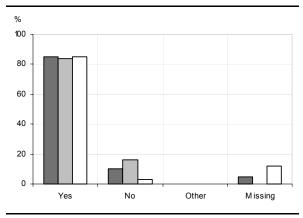


2 Would you participate on a next ICP round, based on your experience with the 2005 round?

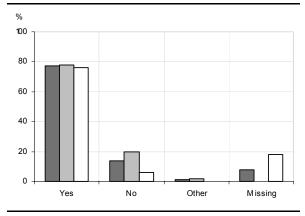


Some general governance issues

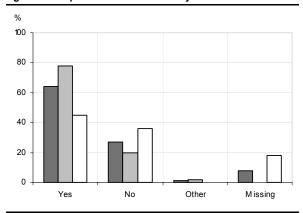
4 Was the communication about the various aspects of the programme effective?



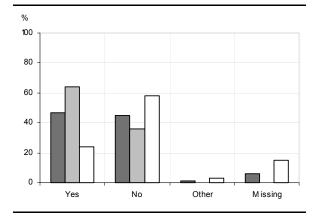
5 Were there sufficient opportunities to provide input about the decisions made?



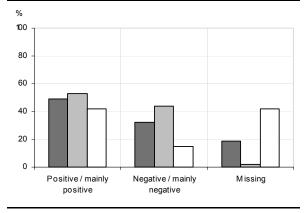
6 Has your involvement in the various parts of the ICP had a sgnificant impact on the workload of your office?



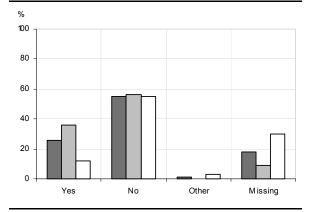
7 National capacity building in the NSOs is a focused part in the ICP programme. Technical support, training of staff, partnering arrangements, and integration of the ICP with the national CPI are some of the initiatives. Have there been concrete initiatives towards integrating the ICP surveys with other statistical products in the national statistical programme?



8 In the 2005 round, some areas like housing, government services, equipment goods and construction, were managed with less involvement from the participating countries than what was the case, for instance, for shop products. What is your attitude towards such a centrally managed approach?

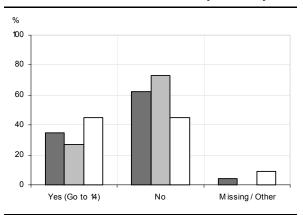


10 An implication of centrally managed surveys could be that ownership to the ICP results is challenged. Has ownership issues been a part of the management discussion underlying the decision to participate in the ICP?

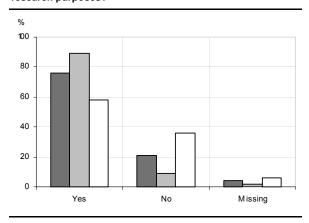


Dissemination of ICP results and access to input data

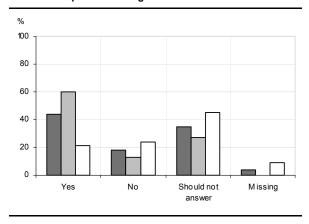
12 Have ICP results been disseminated in your country?



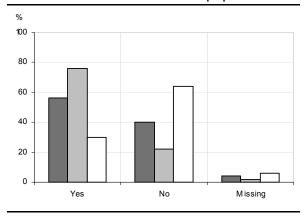
15 Do you support making national basic headings and expenditure weights available for administrative and research purposes?



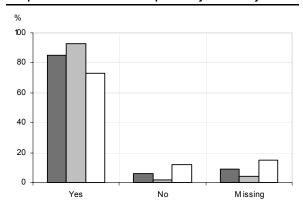
13 Are there plans for doing so in the near future?



16 Do you support making national annual average prices available for administrative and research purposes?



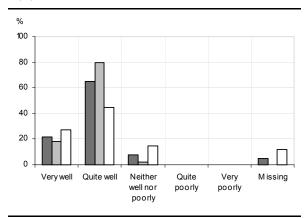
14 Do you support regional publishing of main aggregates like private household consumption for your country?



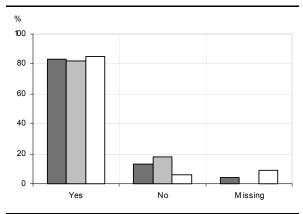
Preparing product specifications

Market or shop products

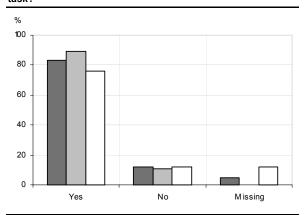
18 Everything taken into account, how well do you think that the process leading to the shop product specifications went?



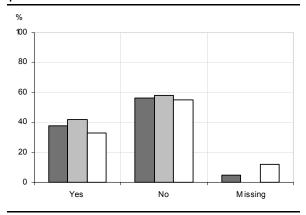
19 Did you feel that you had sufficient opportunities to provide input into the decisions about what products to price and their specifications?



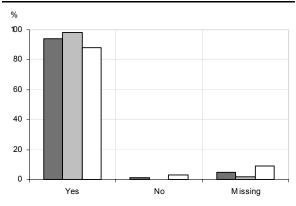
20 Did you feel that the information and training given before the preparation stage made you well prepared for the task?



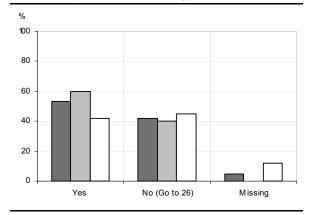
21 When taking part in the process of preparing the shop product list, most regional groups discussed problems of representativity. Looking back – did you have problems with assigning the representative indicator to the products you priced?



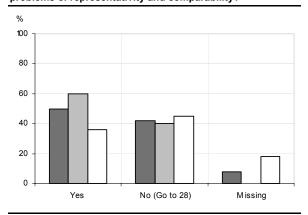
23 Did the final regional list contain products being representative of your economy?



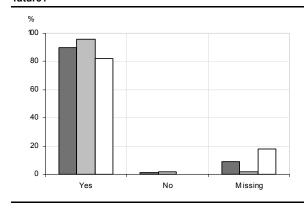
24 When taking part in the process of preparing the shop product list, most regional groups discussed problems of comparability. Did you have any problems finding the products as specified in the final regional list?



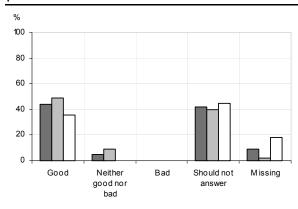
26 Did you ask for assistance from your Regional Coordinator or the Global Office in order to solve the problems of representativity and comparability?



28 In your view, does your experience from the preparation stage form a sound basis for a similar exercise in the future?

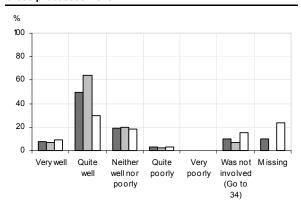


27 How do you assess the help provided by the Regional Coordinator or the Global Office in order to solve these problems?

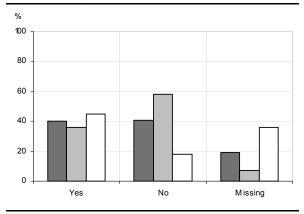


Health products, Education and Government Compensation

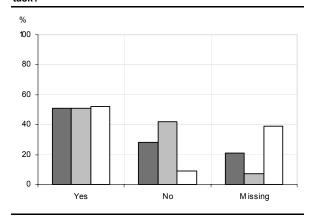
31 Everything taken into account, how well do you think that these processes went?



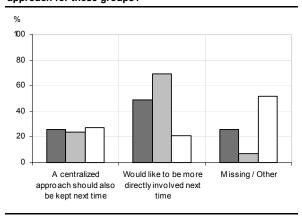
32 Did you feel that you had sufficient opportunities to provide input into the decisions about what products to price and their specifications?



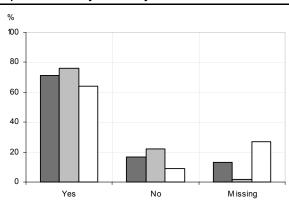
33 Did you feel that the information and training given before the preparation stage made you well prepared for the task?



35 With a view to future rounds, what is your view on this approach for these groups?

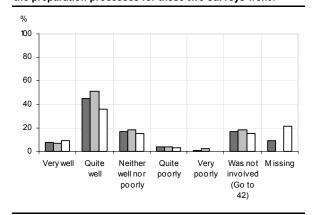


34 In your view, was the final product lists sufficiently representative for your country?

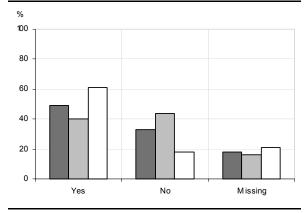


Equipment (investment) products and Construction components

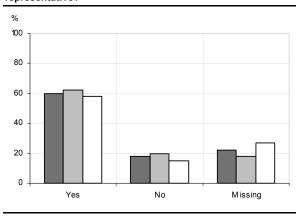
37 Everything taken into account, how well do you think that the preparation processes for these two surveys went?



38 Did you feel that you had sufficient opportunities to provide input into the decisions about what products to price and their specifications?



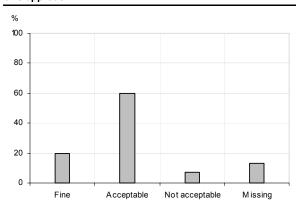
39 In your view, was the final product lists sufficiently representative?



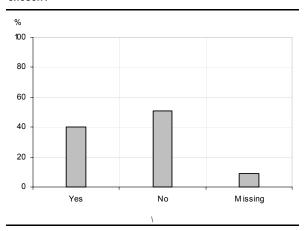
Housing

Only relevant to the ICP-group

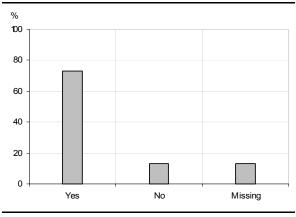
42 A quantity approach was used in order to estimate PPPs for housing. All taken into account, what is your view on this approach?



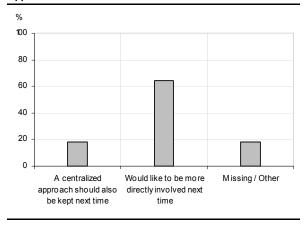
43 Did you feel that you had sufficient opportunity to provide input into the decisions about the approach chosen?



44 Do you assume that the quantity approach will produce reliable estimates of volumes and prices for your country?



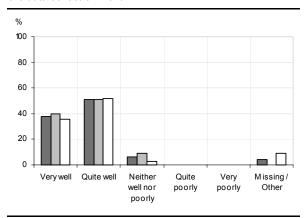
45 With a view to future rounds, what is your view on this approach?



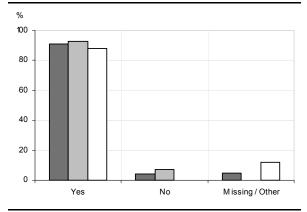
Data collection, data entry, validation and aggregation

Data collection

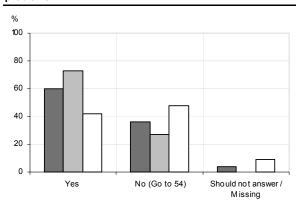
48 Everything taken into account, how well do you think that the data collection went?



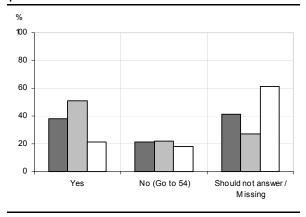
49 Do you feel that the data collection materials, guidelines and training given to you before the data collection started made you sufficiently prepared for the task?



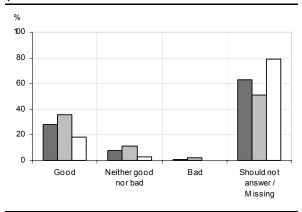
50 During the data collection, did you encounter any problems?



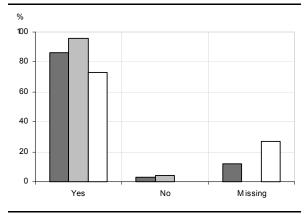
52 Did you ask for assistance from your Regional Coordinator or the Global Office in order to solve the problems?



53 How do you assess the help provided by the Regional Coordinator or the Global Office in order to solve these problems?

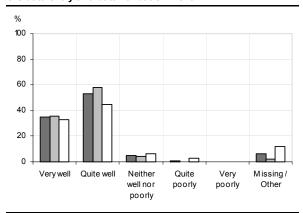


54 Do you think that the present materials, guidelines and training, as well as the experience gained, give you a sound basis for a new ICP round?

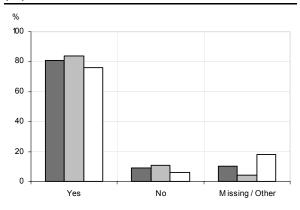


Data entry and Data validation

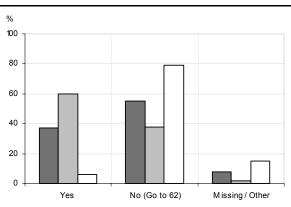
56 Everything taken into account, how well do you think that the data entry and data validation went?



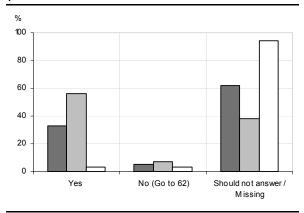
57 Do you feel that the data entry and validation materials, guidelines and training given to you before the data entry and validation processes started made you sufficiently prepared for the task?



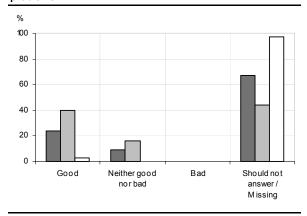
58 During the data entry and validation, did you encounter any problems?



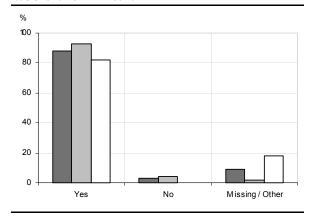
60 Did you ask for assistance from your Regional Coordinator or the Global Office in order to solve the problems?



61 How do you assess the help provided by the Regional Coordinator or the Global Office in order to solve these problems?

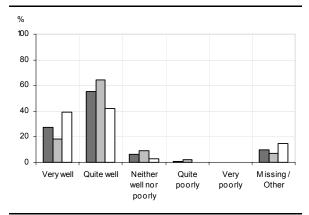


62 Do you think that the present materials, guidelines and training, as well as the experience gained, give you a sound basis for a new ICP round?

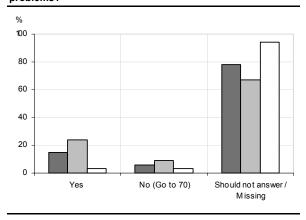


Validating Basic Heading PPPs

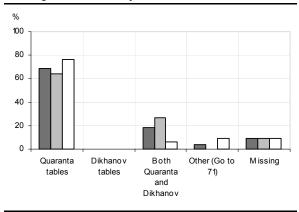
64 Everything taken into account, how well do you think that the validation process for basic heading PPPs went?



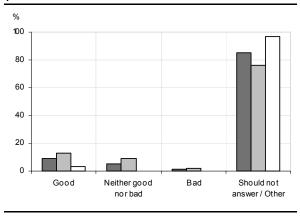
68 Did you ask for assistance from your Regional Coordinator or the Global Office in order to solve these problems?



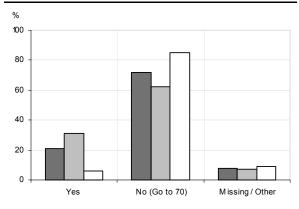
65 What kind of diagnostic tables or data did you receive for this stage of the data analysis?



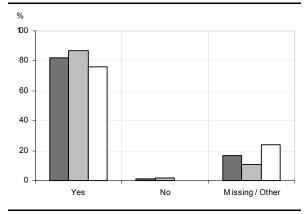
69 How do you assess the help provided by the Regional Coordinator or the Global Office in order to solve these problems?



66 During the validation of Basic Heading PPPs, did you encounter any problems?

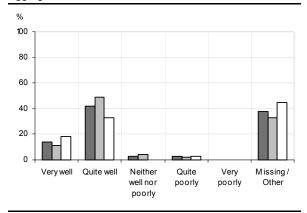


70 Do you think that the present materials, guidelines and training, as well as the experience gained, give you a sound basis for a new ICP round?

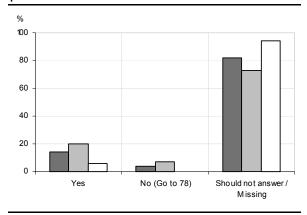


Aggregation and Regional review of the aggregate results

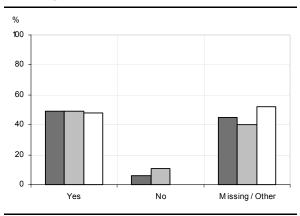
72 Everything taken into account, how well do you think that the process steps for aggregation and regional review of the aggregate results went?



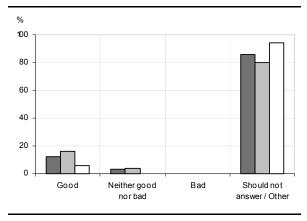
76 Did you ask for assistance from your Regional Coordinator or the Global Office in order to solve these problems?



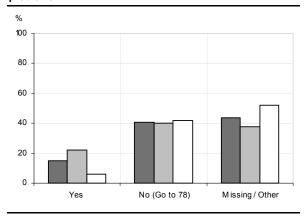
73 Do you feel that the materials, guidelines and training given to you before the aggregation process and the regional review of aggregate results started made you sufficiently prepared for the task?



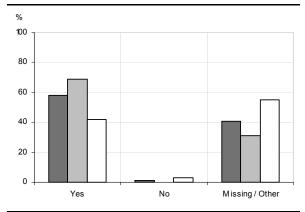
77 How do you assess the help provided in order to solve these problems?



74 During these two process steps, did you encounter any problems?

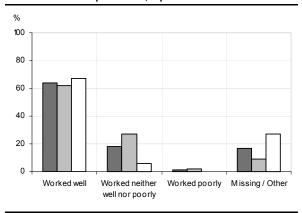


78 Do you think that the present materials, guidelines and training, as well as the experience gained, give you a sound basis for a new ICP round?



Breakdown of expenditure to Basic Headings

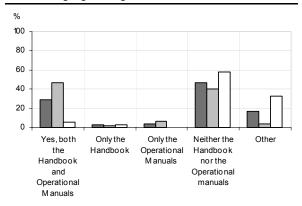
80 Please give your overall evaluation of this step in the regional programme having the focus on the functioning of the administrative processes, input and communication.



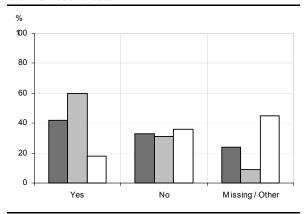
The ICP handbook, operational manuals, website and newsletter

The ICP Handbook and Operational Manuals

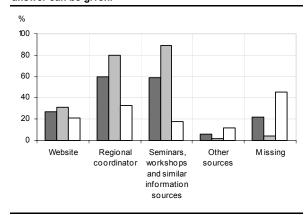
88 Were Handbook and Operational Manuals available in the national language during the 2005 ICP round?



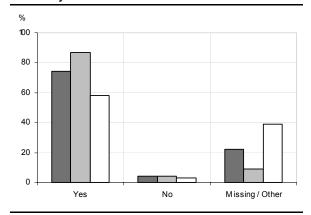
90 The ICP Handbook and the Operational manuals were revised several times during the 2005 survey period. Do you think there are reasons to believe that this work-in-progress status of these documents had influence on the quality of the final national data?



91 Which of the sources specified below were used to keep updated on changes that were introduced? More than one answer can be given.

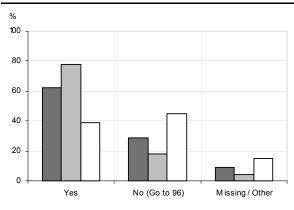


92 Do you think that the current versions of the Handbook and Operational manuals provide a sound basis for future ICP surveys?

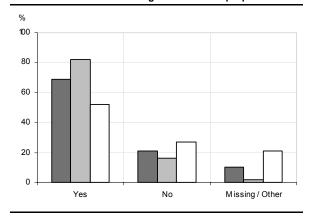


The ICP website and Newsletter

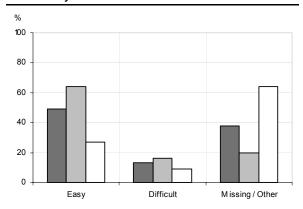
94 Have you searched for information about surveys at the ICP website?



96 The ICP Newsletter is a relevant source of information about ICP experiences in other countries, progress etc. Is the Newsletter a source being used for such purposes?

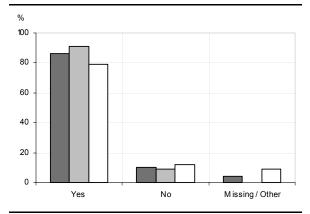


95 In general, was the information you looked for at the ICP website easy or difficult to find?

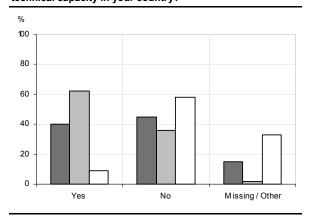


Capacity building and integration with national statistical programmes

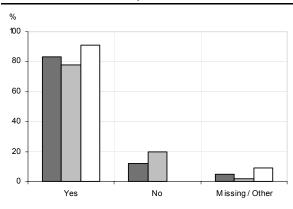
99 Does your national statistical office have the staff with qualifications and training for the price collection and national accounting requirements to move forward with the ICP?



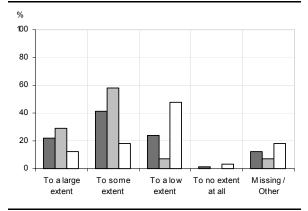
103 The ICP survey programme has for the last two decades been run periodically with several years between each benchmark. In the user environment, it has been argued that the ICP should be run with a fixed frequency. A 3-year rolling benchmark has been suggested. Would such an initiative have an effect on the level of institutional and technical capacity in your country?



101 Does your national statistical office have the hardware and software to meet the requirements of the ICP?



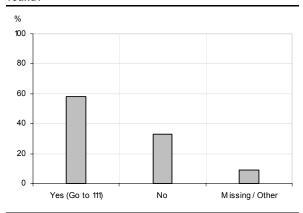
105 In a medium term perspective, a certain degree of integration between the ICP and the national CPI routines, in particular when it comes to data collection, is one of the goals of the ICP. To what extent do you think this could be done in your country?



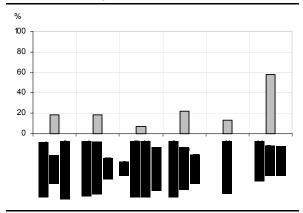
The ICP Tool Pack

Only relevant to the ICP-group

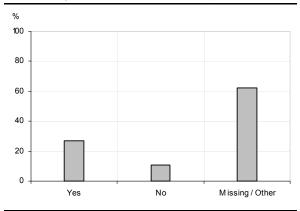
108 Have the ICP Tool Pack been in use during the 2005 round?



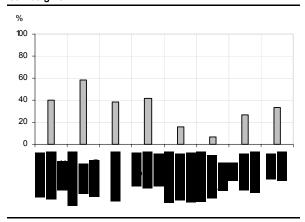
109 Why has the ICP Tool Pack not being used? More than one answer can be given



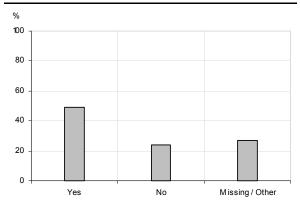
110 Were any initiatives taken to solve the problems?



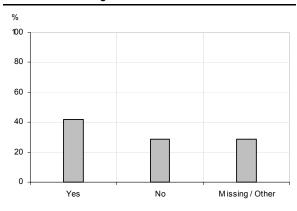
111 Which of the Tool Pack procedures listed below has been used in the 2005 ICP survey? More than one answer can be given



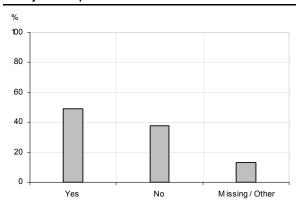
112 Do you consider the available manuals to be adequate?



113 Have the training of staff been sufficient?



114 The ICP Tool Pack has been revised and simplified. Have you attempted to install and use the last version?



Questionnaire - The ICP 2005 experiences, regular survey

About this questionnaire

This questionnaire focuses on governance issues from the 2005 round of the International Comparison Programme (ICP). The purpose of the questionnaire is to survey the participating countries' and other involved parties' experiences with the 2005 ICP. It should thus be stressed that we <u>are not asking for national or regional experiences from the Ring comparison</u> at this stage. A separate questionnaire for regional agencies and the Ring countries will be distributed later.

The questionnaire consists of two parts:

1) General issues - management

- Premises for participation in future ICP surveys
- Some general governance issues
- · Dissemination of ICP results and access to input data

2) Technical issues related to preparation of surveys, conducting surveys, validation etc.

- Preparing product specifications
- Price collection, data entry, validation and aggregation
- The breakdown of expenditure to Basic Headings
- The ICP handbook, operational manuals, website and newsletter
- · Capacity building and integration with national statistical programmes
- The ICP Tool Pack

Who should answer this questionnaire?

The questionnaire has a focus on the countries participating in the 2005 round. The first block - general issues - involve management while the technical issues should be answered by the national coordinator.

The questionnaire should be answered by the Regional Coordinators as well, especially the technical issues dealt with in part 2. Some of the questions in part one (general issues) could be relevant for the Regional Coordinators as well.

Providing comments to the questions!

For a number of questions you are asked to provide comments using a separate textbox (question) for this purpose. In addition you will find in the end of each subject area a general textbox. This textbox should be used for comments related to the subject area issues in general – and where relevant – also for specific comments related to some of the questions covered by the subject area.

If the space for filling in comments becomes too small – feel free to write comments on a separate sheet and enclose it to this questionnaire. Please refer to the specific question(s) that is commented. Please remember filling in the name of country, of institution / agency and of contact person.

Return the filled in questionnaire to:

Alain Gaugris Statistics Division Department of Economics and Social Affairs United Nations, DC2-1674, 2 UN Plaza New York, NY 10017, USA

Email: gaugris@un.org

Questionnaire should be returned not later than: 20 July 2007

Should there be any questions do not hesitate to contact us. Please use the e-mail address: <u>icpnor@ssb.no</u>.

Please provide your contact information:

Name	of country	
Name	of institution / agency	
Name	of contact person	
Email	address	
Phone	number	
Fax nu	umber	
Web s	ite address	
Premis	ses for participation in f	uture ICP surveys
1. Aı	re you satisfied with the	e 2005 ICP round in which you participated?
	Yes	
Г	_ No	
_	_	
2. W	ould you participate on ound?	a next ICP round, based on your experience with the 2005
	Yes	
	_ No	
	_	
	or comments on question	on 1 and 2. For each comment - please refer to the question

Some general governance issues

Think about the communication between your own office and NSOs, Regional Coordinators, ICP Global Office, user communities and other parties involved in the ICP. Please reflect on the issues presented below from a management perspective.

Was the communication about the various aspects of the programme effective?
Yes
□ No
Were there sufficient opportunities to provide input about the decisions made?
Yes
□ No
Has your involvement in the various parts of the ICP had a <u>significant impact</u> on the workload of your office?
Yes
□ No
National capacity building in the NSOs is a focused part in the ICP programme. Technical support, training of staff, partnering arrangements, and integration of the ICP with the national CPI are some of the initiatives. Have there been concrete initiatives towards integrating the ICP surveys with other statistical products in the national statistical programme?
Yes
□ No
In the 2005 round, some areas like housing, government services, equipment goods and construction, were managed with less involvement from the participating countries than what was the case, for instance, for shop products. What is your attitude towards such a centrally managed approach?
☐ Positive / mainly positive → go to question 9
□ Negative / mainly negative → go to question 9
Please elaborate your position
,

10.	An implication of centrally managed surveys could be that ownership to the ICP results is challenged. Has ownership issues been a part of the management discussion underlying the decision to participate in the ICP?
	Yes
	□ No
11.	For comments on question 4 to 10. For each comment - please refer to the question concerned.
In th	emination of ICP results and access to input data is part of the questionnaire, we focus on regional and national dissemination of the ICP results and the levablication, as well as on access rights.
	eneral we would like to have your comments on the questions. Please use the textbox in the end of this ect area for this purpose.
12.	Have ICP results been disseminated in your country?
	☐ Yes → go to question 14
	No → go to question 13
13.	Are there plans for doing so in the near future?
	☐ Yes
	□ No
14.	Do you support regional publishing of main aggregates like private household consumption for your country?
	Yes
	□ No
15.	Do you support making <u>national basic headings and expenditure weights</u> available for administrative and research purposes?
	☐ Yes
	□ No

16.		ou support making <u>national annual average prices</u> available for administrative and arch purposes?
		Yes
		No
17.		comments on question 12 to 16. For each comment - please refer to the question erned.
In th	is par e final	ng product specifications t of the questionnaire we ask you to evaluate the process that led to the various product specifications product lists. Questions are asked for three groups of price surveys.
		we like to have your comments on these questions. Where separate questions for comments are not please use the textbox in the end of this subject area for this purpose.
Mar	ket o	or shop products
18.		rything taken into account, how well do you think that the process leading to the shop luct specifications went?
		Very well
		Quite well
		Neither well nor poorly
		Quite poorly
		Very poorly

19.		u feel that you had sufficient opportunities to provide input into the decisions about roducts to price and their specifications?
	□ Y	es
		0
20.		u feel that the information and training given before the preparation stage made
		es
		0
21.	discus	aking part in the process of preparing the shop product list, most regional groups sed problems of representativity. Looking back – did you have problems with ing the representative indicator to the products you priced?
	□ Y	es → go to question 22
		o → go to question 23
22.	Please	illustrate the problems you encountered using an example:
23.	Did th	e final regional list contain products being representative of your economy?
	□ Y	es
		0
24.	discus	aking part in the process of preparing the shop product list, most regional groups sed problems of comparability. Did you have any problems finding the products as sed in the final regional list?
	□ Y	es → go to question 25
		o → go to question 26

25.	Plea	se illustrate the problems you encountered using an example:
26.		you ask for assistance from your Regional Coordinator or the Global Office in order to
	solv	e the problems of representativity and comparability?
		Yes → go to question 27
		No → go to question 28
		2 3 0 to 4 account
27.	Цом	do you assess the help provided by the Regional Coordinator or the Global Office in
21.	orde	r to solve these problems?
		·
		Good
		Neither good nor bad
		Bad
	_	
28.	ln vo	our view, does your experience from the preparation stage form a sound basis for a
20.	simi	ar exercise in the future?
		Yes
		No
29.	Dloa	se offer any suggestions to improve this preparation process in the future
23.	riea	se offer any suggestions to improve this preparation process in the future

30.		comments on question cerned.	18 to 28. For each comment - please refer to the question
	00110	3011104.	
	141	androte Edwardian and A	2
			Government Compensation is for these categories was largely managed centrally, by the Global Office.
			ments on these questions. Where separate questions for comments are not n the end of this subject area for this purpose.
31.	Eve	rything taken into accoເ	unt, how well do you think that these processes went?
		Very well	
		Quite well	
		Neither well nor poorly	
		Quite poorly	
		Very poorly	
		Was not involved	→ go to question 34
32.		you feel that you had su	ufficient opportunities to provide input into the decisions about their specifications?
		Yes	
		No	
		140	
33.		you feel that the information prepared for the task?	ation and training given before the preparation stage made you
		Yes	
		No	
		-	
34.	In y	our view, was the final p	roduct lists sufficiently representative for your country?
		Yes	
	П	No	

35.	With	a view to future rounds, what is your view on this approach for these groups?
		A centralized approach should also be kept next time
		Would like to be more directly involved next time
36.		comments on question 31 to 35. For each comment - please refer to the question erned.
	00110	oniod.
Į		
-		at (investment) and direct and Construction commonsts
The	devel	nt (investment) products and Construction components opment of the product lists for equipment goods and construction components were largely managed by the Global Office and external experts from outside the statistical community.
		we like to have your comments on these questions. Where separate questions for comments are not
spec	ified -	please use the textbox in the end of this subject area for this purpose.
37.		ything taken into account, how well do you think that the preparation processes for e two surveys went?
		Very well
		Quite well
		Neither well nor poorly
		Quite poorly
		Very poorly
		Was not involved → go to question 42
38.		you feel that you had sufficient opportunities to provide input into the decisions about t products to price and their specifications?
		Yes
		No
39.	In yo	our view, was the final product lists sufficiently representative?
		Yes
	П	No

40.	Do you wish to make any other remarks or proposals concerning these surveys?	
41.	For comments on question 37 to 39. For each comment - please refer to the question concerned.	
	- Consonied.	
	sing	
	approach for housing was largely managed centrally, by the Global Office and external experts from out statistical community.	tside
	eneral we like to have your comments on these questions. Where separate questions for comments are	not
	cified - please use the textbox in the end of this subject area for this purpose.	1101
42.	A quantity approach was used in order to estimate PPPs for housing. All taken into account, what is your view on this approach?	
	Fine	
	☐ Acceptable	
	☐ Not acceptable	
43.	Did you feel that you had sufficient opportunity to provide input into the decisions about the approach chosen?	
	☐ Yes	
	□ No	
44.	Do you assume that the quantity approach will produce reliable estimates of volumes and	
	prices for your country?	
	□ Yes	

		No
45.	With	a view to future rounds, what is your view on this approach?
		A centralized approach should also be kept next time
		Would like to be more directly involved next time
46.	Do y	ou wish to make any other remarks or proposals concerning housing?
•		
47 .		comments on question related to housing. For each comment - please refer to the tion concerned.
	ques	tion concerned.
Į		
		Ilection, data entry, validation and aggregation f the questionnaire follows the major steps taken to produce the regional PPP's and volume
indic	ators.	Some of the steps are clustered in groups. We focus only on the data (prices) collection for market products, health, equipment and construction.
	•	
		we like to have your comments on these questions. Where separate questions for comments are not please use the textbox in the end of this subject area for this purpose.
Dat	a co	lection
48.	Ever	ything taken into account, how well do you think that the data collection went?
		Very well
		Quite well
		Neither well nor poorly
		Quite poorly
		Very poorly
49.	Do y	ou feel that the data collection materials, guidelines and training given to you before
	the o	lata collection started made you sufficiently prepared for the task?

	☐ Yes		
	□ No		
50.	During the data collection, did you encounter any problems?		
	☐ Yes → go to question 51		
	No → go to question 54		
51.	What kind of problems did you encounter?		
52.	Did you ask for assistance from your Regional Coordinator or the Global Office in order to solve the problems?		
	☐ Yes → go to question 53		
	No → go to question 54		
53.	How do you assess the help provided by the Regional Coordinator or the Global Office in order to solve these problems?		
	Good		
	☐ Neither good nor bad		
	Bad		
54.	Do you think that the present materials, guidelines and training, as well as the experience gained, give you a sound basis for a new ICP round?		
	Yes		
	□ No		
55.	For comments on questions related to data collection. For each comment - please refer to the question concerned		

In th	is par		Data validation estionnaire we focus on the data entry and validation process. The tools provided for data later on.	
In ge	eneral cified -	we like to please us	have your comments on these questions. Where separate questions for comments are not the textbox in the end of this subject area for this purpose.	t
56.		rything tal dation wer	ken into account, how well do you think that the data entry and data nt?	
		Very well		
		Quite wel		
		Neither w	vell nor poorly	
		Quite poo	orly	
		Very poor	rly	
57.	you		at the data entry and validation materials, guidelines and training given to e data entry and validation processes started made you sufficiently prepared	
		Yes		
		No		
58.	Duri	ng the dat	ta entry and validation, did you encounter any problems?	
		Yes	→ go to question 59	
		No	→ go to question 62	
59 . [Wha	ıt kind of բ	problems did you encounter?	

60. Did you ask for assistance from your Regional Coordinator or the Global Office in order to

	solve the problems?		
		Yes → go to question 61	
		No → go to question 62	
61.	. How do you assess the help provided by the Regional Coordinator or the Global Office in order to solve these problems?		
		Good	
		Neither good nor bad	
		Bad	
62.		Do you think that the present materials, guidelines and training, as well as the experience gained, give you a sound basis for a new ICP round?	
		Yes	
		No	

63.		For comments on questions covering data entry and data validation. For each comment - please refer to the question concerned.		
Vali	datin	g Basic Heading PPPs		
The distri	focal ibuted	point here is the review and value of the Regional Coordinato	validation of Basic Heading PPPs after these have been calculated and r.	
	general we like to have your comments on these questions. Where separate questions for comments are not pecified - please use the textbox in the end of this subject area for this purpose.			
64.		rything taken into account, ding PPPs went?	how well do you think that the validation process for basic	
		Very well		
		Quite well		
		Neither well nor poorly		
		Quite poorly		
		Very poorly		
65.	Wha	t kind of diagnostic tables	or data did you receive for this stage of the data analysis?	
		Quaranta tables	→ go to question 66	
		Dikhanov tables	→ go to question 66	
		Other	→ please describe in question 71	
66.	Duri	ng the validation of Basic	Heading PPPs, did you encounter any problems?	
		Yes → go to question 6	57	
		No → go to question 7	70	

67.	Wha	t kind	of problems did you encounter?			
68.	Did	vou as	k for assistance from your Regional Coordinator or the Global Office in order to			
00.	solve these problems?					
		Yes	→ go to question 69			
		No	→ go to question 70			
69.			u assess the help provided by the Regional Coordinator or the Global Office in live these problems?			
		Good				
		Neithe	er good nor bad			
		Bad				
70.	Do y gain	ou thined, giv	nk that the present materials, guidelines and training, as well as the experience ve you a sound basis for a new ICP round?			
		Yes				
		No				
71.	For com	comme ment -	ents on questions related to validation of Basic Heading PPPs. For each please refer to the question concerned.			

Aggregation and Regional review of the aggregate results
This point should be answered primarily by the Regional Coordinators. However, countries may also provide their views.

In general we like to have your comments on these questions. Where separate questions for comments are not specified - please use the textbox in the end of this subject area for this purpose.

72.		rything taken into account, how well do you think that the process steps for regation and regional review of the aggregate results went?
		Very well
		Quite well
		Neither well nor poorly
		Quite poorly
		Very poorly
73.	prod	you feel that the materials, guidelines and training given to you before the aggregation cess and the regional review of aggregate results started made you sufficiently pared for the task?
		Yes
		No
74.	D uri	ing these two process steps, did you encounter any problems? Yes → go to question 75
		No → go to question 78
		7 go to question 70
75.	Wha	at kind of problems did you encounter?
76.		you ask for assistance from your Regional Coordinator or the Global Office in order to e these problems?
		Yes → go to question 77
		No → go to question 78

77.	How do you assess the help provided in order to solve these problems?	
	Good	
	Neither good nor bad	
	Bad	
78.	Do you think that the present materials, guidelines and training, as well as the experience gained, give you a sound basis for a new ICP round?	
	☐ Yes	
	□ No	
79.	For comments on questions covering aggregation and regional review of the aggregate results. For each comment - please refer to the question concerned.	
l		
	akdown of expenditure to Basic Headings part of the questionnaire focuses on the process towards establishing the weights at Basic Heading (I	ВН)
For (general comments - please use the textbox in the end of this subject area.	
80.	Please give your overall evaluation of this step in the regional programme having the focus on the functioning of the administrative processes, input and communication.	
		

1	What is your general evaluation of the $\underline{\text{quality}}$ of materials, guidelines and training of staff?
	What is your general evaluation of the support you received from your Regional Coordinator or the Global Office?
	What is your evaluation of the impact that the breakdown of expenditures to Basic Headings had on the workload on National Accounts in particular?
	What is your evaluation of the impact the breakdown of expenditures to basic heading had on the workload on the national statistical programme in general?
	Based on your experience from the 2005 round, we ask you to select the most difficult part of this exercise. Please specify. What do you suggest be done to improve this for future rounds?

The ICP beer	ICP Haround. In used	andbook, operational manuals, website and newslette and book and the operational manuals were "works in professions of these document by regional and national staff in their work. During the 20 ced and subsequently developed in stages.	ogress" during the initial years of the 2005 s are not necessarily the ones that have
		we like to have your comments on these questions. Whe	ere senarate questions for comments are not
		please use the textbox in the end of this subject area for	
The	ICP F	landbook and Operational Manuals	
88.		e Handbook and Operational Manuals available in th 5 ICP round?	e national language during the
		Yes, both the Handbook and Operational Manuals	→ go to question 90
		Only the Handbook	→ go to question 89
		Only the Operational Manuals	→ go to question 89
		Neither the Handbook nor the Operational Manuals	→ go to question 89
89.	Pleas	e indicate how the language problems were solved	

90.	The ICP Handbook and the Operational manuals were revised several times during the 2005 survey period. Do you think there are reasons to believe that this work-in-progress status of these documents had influence on the quality of the final national data?
	☐ Yes
	□ No
91.	Which of the sources specified below were used to keep updated on changes that were introduced? More than one answer can be given.
	☐ Website
	Regional coordinator
	☐ Seminars, workshops and similar information sources
	Other sources
92.	Do you think that the <u>current</u> versions of the Handbook and Operational manuals provide a sound basis for future ICP surveys?
	☐ Yes
	□ No
93 .	Please indicate how you think that the contents and quality of the Handbook and Operational Manuals could be improved in the future.
-	
The	ICP website and Newsletter
94.	Have you searched for information about surveys at the ICP website?
	☐ Yes → go to question 95
	No → go to question 96
95.	In general, was the information you looked for at the ICP website easy or difficult to find?
	☐ Easy
	☐ Difficult
96.	The ICP Newsletter is a relevant source of information about ICP experiences in other countries, progress etc. Is the Newsletter a source being used for such purposes?

	Yes	
	□ No	
97.	Please indicate how you think that the contents and quality of the ICP website and Newsletter could be improved	
	,	
L		
98.	For comments on questions in this subject area. For each comment - please refer to the question concerned.	
L		
Here	acity building and integration with national statistical programmes e, we would like to draw on the experience of Regional and National Coordinators being involved in the acity building tasks.	
In ge	eneral we like to have your comments on these questions. Where separate questions for comments are	not
spec	ified - please use the textbox in the end of this subject area for this purpose.	
99.	Does your national statistical office have the staff with qualifications and training for the price collection and national accounting requirements to move forward with the ICP?	
	☐ Yes → go to question 101	
	 No → go to question 100 	
100		
100.	If prioritising, what is the most important needs in these areas?	

101. Does your national statistical office have the hardware and software to meet the requirements of the ICP?

☐ No	→ go to ques	tion 102
. If prioritis	sing, what is the r	most important needs in these areas?
,	<u> </u>	•
. The ICP s	urvov programmo	has for the last two decades been run periodically with several
years betv	veen each benchn	has for the last two decades been run periodically with several mark. In the user environment, it has been argued that the ICP
		equency. A 3-year rolling benchmark has been suggested. Would effect on the level of institutional and technical capacity in
your cou	ntry?	
☐ Yes	→ go to ques	tion 104
☐ No	→ go to ques	tion 105
. Please co	mment	
		ve, a certain degree of integration between the ICP and the nationa
CPI routin	es, in particular wl	ve, a certain degree of integration between the ICP and the nationa hen it comes to data collection, is one of the goals of the ICP. To this could be done in your country?
CPI routin	es, in particular wl	hen it comes to data collection, is one of the goals of the ICP. To
CPI routin what exte	es, in particular whent do you think t	hen it comes to data collection, is one of the goals of the ICP. To this could be done in your country?
CPI routin what exte	es, in particular wient do you think the large extent	hen it comes to data collection, is one of the goals of the ICP. To this could be done in your country? → go to question 106
CPI routin what exte	es, in particular whent do you think the large extent ome extent	hen it comes to data collection, is one of the goals of the ICP. To this could be done in your country? → go to question 106 → go to question 106
CPI routin what exte	es, in particular whent do you think the large extent ome extent low extent o extent at all	hen it comes to data collection, is one of the goals of the ICP. To this could be done in your country? → go to question 106 → go to question 106 → go to question 106 → go to question 107
CPI routin what exte	es, in particular whent do you think the large extent ome extent low extent o extent at all	hen it comes to data collection, is one of the goals of the ICP. To this could be done in your country? → go to question 106 → go to question 106 → go to question 106
CPI routin what exte	es, in particular whent do you think the large extent ome extent low extent o extent at all	hen it comes to data collection, is one of the goals of the ICP. To this could be done in your country? → go to question 106 → go to question 106 → go to question 106 → go to question 107
CPI routin what exte	es, in particular whent do you think the large extent ome extent low extent o extent at all	hen it comes to data collection, is one of the goals of the ICP. To this could be done in your country? → go to question 106 → go to question 106 → go to question 106 → go to question 107
CPI routin what exte	es, in particular whent do you think the large extent ome extent low extent o extent at all	hen it comes to data collection, is one of the goals of the ICP. To this could be done in your country? → go to question 106 → go to question 106 → go to question 106 → go to question 107
CPI routin what exte	es, in particular whent do you think the large extent ome extent low extent o extent at all	hen it comes to data collection, is one of the goals of the ICP. To this could be done in your country? → go to question 106 → go to question 106 → go to question 106 → go to question 107
CPI routin what exte	es, in particular whent do you think the large extent ome extent low extent o extent at all	hen it comes to data collection, is one of the goals of the ICP. To this could be done in your country? → go to question 106 → go to question 106 → go to question 106 → go to question 107
CPI routin what exte	es, in particular whent do you think the large extent ome extent low extent o extent at all	hen it comes to data collection, is one of the goals of the ICP. To this could be done in your country? → go to question 106 → go to question 106 → go to question 106 → go to question 107

ſ	
	We would like to draw on the experience of Regional and National Coordinators as users or potential
users	of the tools contained in the ICP Tool Pack (TP). Some of the important component parts of the TP m are: The Structured Product Descriptions (SPDs), data entry and validation, data transfer, regional
valida	tion including the Quaranta and Dikhanov tables, estimation of PPPs, evaluation of expenditure weights,
	ne data validation module for equipment, construction and government. neral we like to have your comments on these questions. Where separate questions for comments are not
	fied - please use the textbox in the end of this subject area for this purpose.
108.	Have the ICP Tool Pack been in use during the 2005 round?
	The second contract of
	☐ Yes → go to question 111
	No → go to question 109
109.	Why has the ICP Tool Pack not being used? More than one answer can be given
	☐ The Tool Pack was not available in time
	☐ The Tool Pack was difficult to install
	☐ The documentation was insufficient or inadequate
	☐ Programs were not working properly
	Other reasons
110.	Were any initiatives taken to solve the problems?
	Voc. A go to guestion 111
	Yes → go to question 114
	No → go to question 114
111.	Which of the Tool Pack procedures listed below has been used in the 2005 ICP survey? More than one answer can be given
111.	
111.	More than one answer can be given
111.	More than one answer can be given The module for preparing product specification (SPD)

	Estimation of PPPs at the regional level
	Evaluation of expenditure weights
	Data validation module for equipment, construction and government
112.	Do you consider the available manuals to be adequate?
	Yes
	□ No
113.	Have the training of staff been sufficient?
	Yes
	□ No
114.	The ICP Tool Pack has been revised and simplified. Have you attempted to install and use the last version?
	☐ Yes → go to question 115
	No → go to question 117
115.	What problems were encountered?
115. 	What problems were encountered?
	What problems were encountered? For comments on questions in this subject area. For each comment - please refer to the question concerned.
	For comments on questions in this subject area. For each comment - please refer to the
	For comments on questions in this subject area. For each comment - please refer to the
115. 116.	For comments on questions in this subject area. For each comment - please refer to the
	For comments on questions in this subject area. For each comment - please refer to the
	For comments on questions in this subject area. For each comment - please refer to the
	For comments on questions in this subject area. For each comment - please refer to the

117. Thank for you for your contribution. Please return the filled in questionnaire using the address given in page 1.

ICP – Ring Comparison Survey

Experiences from the ICP 2005 Ring comparison – survey background

The FOC Ring survey covers was sent out to 17 countries all participating in the ICP Ring comparison plus the regional agencies – regional coordinators.

By end of September 16 of the countries and 3 of the regional agencies had replied.

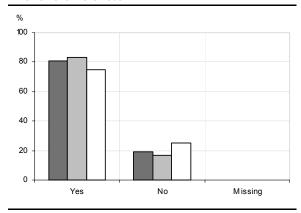
In total the response rate is above 90 per cent being high for this type of surveys.

Results - Ring comparison survey

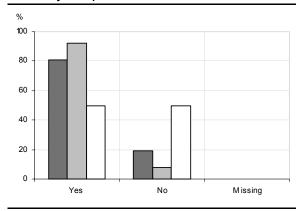
Ring Comparison - the ICP 2005 experience

Premises for participation in future

1. Are you satisfied with your Ring comparison involvement in the 2005 ICP?

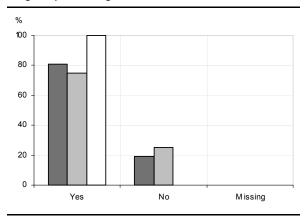


2. Would you participate on a next Ring comparison round, based on your experience with the 2005 round?

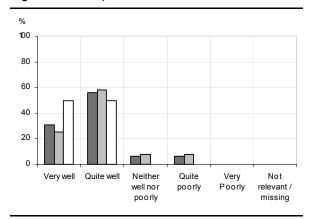


Some general governance issues

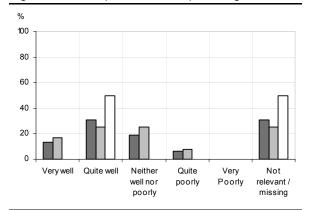
4. Was the communication about the various aspects of the Ring comparison in general effective?



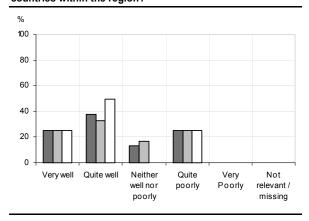
5 How do you assess the communication within the region between your country and the regional coordinator (and the regional institution)?



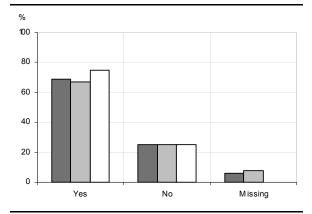
6 How do you assess the communication between the regional institution (and coordinators) and the global office?



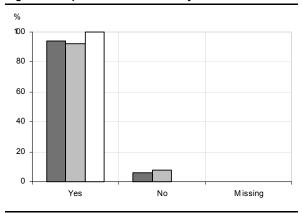
7 How do you assess the communication between the Ring countries within the region?



8 Were there sufficient opportunities to provide input about the decisions made?



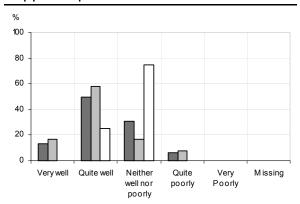
9 Has your involvement in the Ring comparison had a significant impact on the workload of your office?



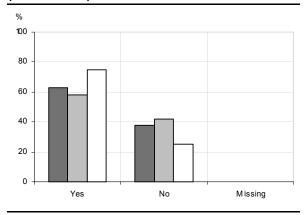
Preparing Ring comparison product specifications

Market or shop products

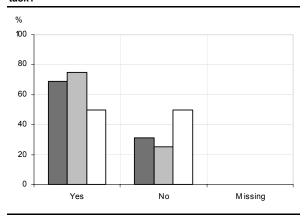
13 Everything taken into account, how well do you think that the process leading to the Ring comparison market and shop product specifications went?



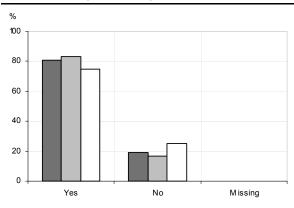
14 Did you feel that you had sufficient opportunities to provide input into the decisions about what products to price and their specifications?



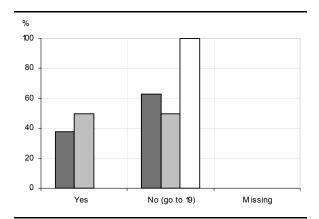
15 Did you feel that the information and training given before the preparation stage made you well prepared for the task?



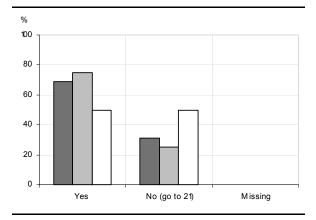
16 Did the final Ring comparison list contain products being representative of your economy?



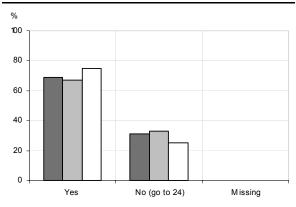
17 Did you have problems with assigning the representative indicator to the products you priced?



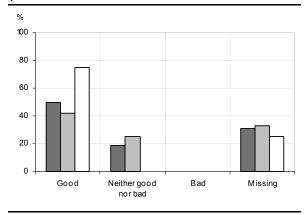
19 Did you have any problems finding the products as specified in the final Ring comparison list?



21 Did you ask for assistance from your Regional Coordinator or the Global Office in order to solve the problems?



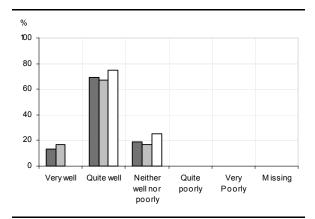
22 How do you assess the help provided by the Regional Coordinator or the Global Office in order to solve these problems?



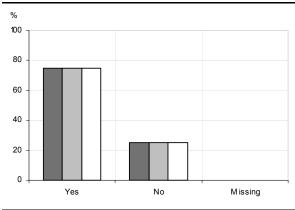
Data collection, Validation of the results between Ring countries within the region and Validation of the results between all Ring countries.

Data collection

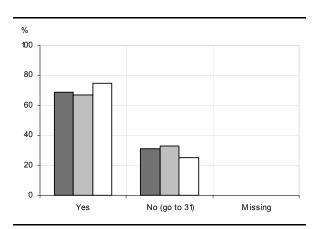
24 Everything taken into account, how well do you think that the Ring comparison data collection went?



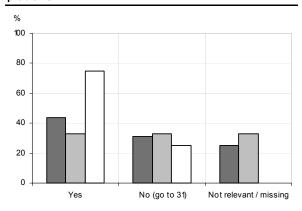
25 Do you feel that the materials, guidelines and training given to you before the data collection started made you sufficiently prepared for the task?



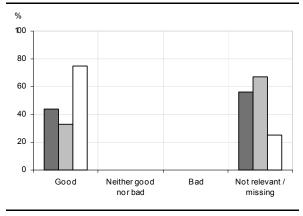
26 During the data collection, did you encounter any problems?



28 Did you ask for assistance from your Regional Coordinator or the Global Office in order to solve the problems?

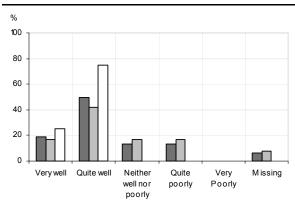


29 How do you assess the help provided by the Regional Coordinator or the Global Office in order to solve these problems?

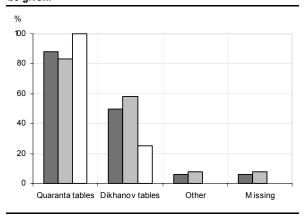


Validation of the results between Ring countries within the region

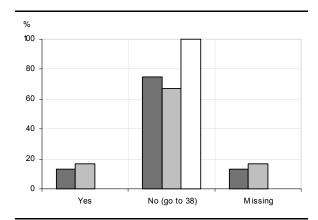
31 Everything taken into account, how well do you think that the within region validation process for basic heading PPPs went?



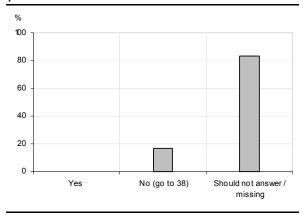
32 What kind of diagnostic tables or data did you receive for this stage of the data analysis? More than one answer can be given.



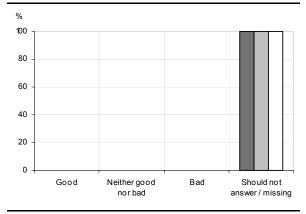
33 During the within region validation of Ring comparison Basic Heading PPPs, did you encounter any problems?



35 Did you ask for assistance from your Regional Coordinator or the Global Office in order to solve these problems?

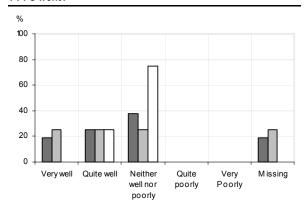


36 How do you assess the help provided by the Regional Coordinator or the Global Office in order to solve these problems?

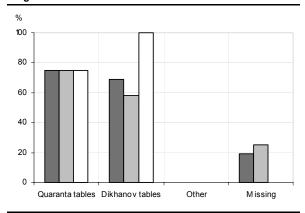


Validation of the results between all Ring countries

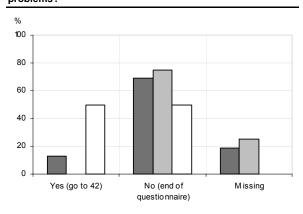
38 Everything taken into account, how well do you think that the between regions validation process for basic heading PPPs went?



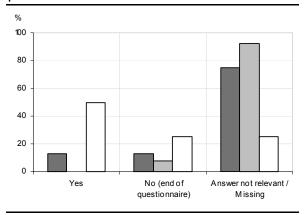
39 What kind of diagnostic tables or data did you receive for this stage of the data analysis? More than one answer can be given.



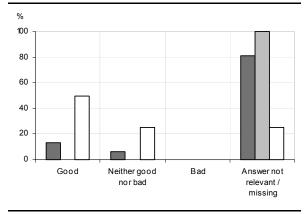
40 During the between regions validation of Ring comparison Basic Heading PPPs, did you encounter any problems?



42 Did you ask for assistance from your Regional Coordinator or the Global Office in order to solve these problems?



43 How do you assess the help provided by the Regional Coordinator or the Global Office in order to solve these problems??



Questionnaire - The ICP 2005 experiences, Ring comparison survey

About this questionnaire

This questionnaire focuses on governance issues from the 2005 round Ring comparison of the International Comparison Programme (ICP). The purpose of the questionnaire is to evaluate governance in practise by drawing on experiences from parties' involved in the Ring comparison.

The questionnaire consists of two parts:

1) General issues - management

- Premises for participation in future Ring comparison surveys
- Some general governance issues

2) Technical issues related to preparation of surveys, conducting surveys, validation etc.

- Preparing product specifications Market and Shop products
- Data collection
- Validation of the results between Ring countries within the region
- Validation of the results between all Ring countries.

Who should answer this questionnaire?

The questionnaire should be answered by the countries participating in the Ring comparison. The first block – general issues – partly involves management while the technical issues should be answered by the national coordinator or the person being responsible for the Ring comparison survey programme.

All parts of the questionnaire should as well be answered by the regional agencies - regional coordinators.

Providing comments to the questions!

All comments are welcome! For some of the questions we specifically ask for your comments and for this purpose a separate textbox (question) is defined. In addition you will find in the end of each subject area a general textbox. This textbox should be used for comments related to the subject area issues in general – and where relevant – also for specific comments related to some of the questions covered by the subject area.

If the space for filling in comments becomes too small – feel free to write comments on a separate sheet and enclose it to the questionnaire when returned. Please refer to the specific question(s) that is commented. For the attachment - please remember filling in the name of country, of institution / agency and name of contact person.

Return address when using email: icpnor@ssb.no.

If you prefer using a postal return – use the address:

Ingrid Horverak
Statistics Norway
Kongensg. 6, Post box 8131, Dep 0033, Oslo, Norway

Questionnaire should be returned no later than: 25. July 2007

Should there be any questions do not hesitate to contact us.

Please use the e-mail address: icpnor@ssb.no.

Please provide your contain	ct information for the King comparison.
Name of country	
Name of the region	
Name of institution / agency	
Name of contact person	
Email address	
Phone number	
Fax number	
 Are you satisfied with you yes → go to ques No → please elal Would you participate or the 2005 round? Yes → go to que → please ela 	borate in question 3

Some general governance issues
Based on the Ring comparison experiences - think about the communication between your own office and NSOs, Regional Coordinators, ICP Global Office, user communities and other parties involved in the ICP. Please reflect on the issues presented below from a management perspective.

All comments are welcome! Please elaborate / explain your answer using the general textbox.

4.	Was the communication about the various aspects of the Ring comparison in general effective?
	Yes
	No No
	questions $5-7$ we ask you to assess the communication between your office (country / region) and er parties involved.
	omething should be added to these questions feel free to elaborate on the communication issue ng the general textbox (question 10).
It s	hould be mentioned that some of these questions might not be equally relevant to all respondents.
5.	How do you assess the communication within the region between your country and the regional coordinator (and the regional institution)?
	Very well
	Quite well
	Neither well nor poorly
	Quite poorly
	Very poorly
6.	How do you assess the communication between the regional institution (and coordinators) and the global office?
	Very well
	Quite well
	Neither well nor poorly
	Quite poorly
	Very poorly
7.	How do you assess the communication between the Ring countries within the region?
	Very well
	Quite well
	Neither well nor poorly
	Quite poorly
	Very poorly

8.	Were there sufficient opportunities to provide input about the decisions made?
	Yes
	□ No
^	He was involvement in the Direct connection had a simplificant impact on the weeklead of
9.	Has your involvement in the Ring comparison had a <u>significant impact</u> on the workload of your office?
	Yes
_	□ No
cor	ticipating in the Ring comparison will for parties involved imply mixed experiences – also when it nes to governance. In questions 10 – 11 we ask you to share the most important positive and the st negative aspects of governance experienced. Please describe in brief.
	ou like to provide more than one experience – feel free to do so. In lack of space please elaborate ng the general textbox (question 12).
10.	What has been your most important positive aspect of the ICP Ring governance?
11.	What has been the most important <u>negative</u> aspect of the ICP Ring governance?
12.	For comments on question 4 to 11. For each comment - please refer to the question concerned.

Preparing Ring comparison product specifications
In this part of the questionnaire we ask you to evaluate the process that led to the Ring product specifications.

In general we like to have your comments on these questions. Where separate questions for comments are not specified - please use the textbox in the end of this subject area for this purpose.

Market or shop products

list?

13.	Everything taken into account, how well do you think that the process leading to the Ring comparison market and shop product specifications went?
	Very well
	Quite well
	Neither well nor poorly
	Quite poorly
	Very poorly
14.	Did you feel that you had sufficient opportunities to provide input into the decisions about what products to price and their specifications?
	Yes
	□ No
15.	Did you feel that the information and training given before the preparation stage made you well prepared for the task?
	Yes
	☐ No
16.	Did the final Ring comparison list contain products being representative of your economy?
	Yes
	No
17.	Did you have problems with assigning the representative indicator to the products you priced?
	Yes → go to question 18
	No → go to question 19
18.	Please illustrate the problems you encountered using an example:
19.	Did you have any problems finding the products as specified in the final Ring comparison
13.	- Did you have any propients infoling the products as specified in the final King companson

	Yes → go to question 20 No → go to question 21
20.	Please illustrate the problems you encountered using an example:
21.	Did you ask for assistance from your Regional Coordinator or the Global Office in order to solve the problems?
	Yes → go to question 22
	No → go to question 23
22.	How do you assess the help provided by the Regional Coordinator or the Global Office in order to solve these problems?
	Good
	Neither good nor bad
	Bad
23.	For comments on question 13 to 22. For each comment - please refer to the question concerned.

Data collection, Validation of the results between Ring countries within the region and Validation of the results between all Ring countries.

This part of the questionnaire focuses on three important steps when producing Ring comparison PPP's.

In general we like to have your comments on these questions. Where separate questions for comments are not specified - please use the textbox in the end of this subject area for this purpose.

Data collection

24.	Everything taken into account, how well do you think that the Ring comparison data collection went?
	Very well
	Quite well
	Neither well nor poorly
	Quite poorly
	Very poorly
25.	Do you feel that the materials, guidelines and training given to you before the data collection started made you sufficiently prepared for the task?
	Yes
	No
26.	During the data collection, did you encounter any problems?
	Yes → go to question 27
	No → go to question 30
27.	What kind of problems did you encounter?
28.	Did you ask for assistance from your Regional Coordinator or the Global Office in order to solve the problems?
	Yes → go to question 29
	No → go to question 30
29.	How do you assess the help provided by the Regional Coordinator or the Global Office in order to solve these problems?
	Good
	Neither good nor bad
	Bad

30.		ents on question question concer	ons related to Ring data collection. For each comment - please rned.
		•	
ļ			
Val	idation o	f the recults	hotwoon Bing countries within the region
			s between Ring countries within the region
In th	is step the fo c Heading P	Cus is on the <u>wi</u> PPs after these	thin region validation process when working with the Ring comparison have been calculated and distributed to the parties involved.
			omments on these questions. Where separate questions for ease use the textbox in the end of this subject area for this purpose.
04	5		
31.		g taken into acc or basic heading	count, how well do you think that the within region validation g PPPs went?
	Very we	ell	
	Quite w		
	Neither	well nor poorly	
	Quite po	oorly	
	Very po	orly	
32.	What kind	of diagnostic to	ables or data did you receive for this stage of the data analysis?
	Quaran	ta tables	→ go to question 33
	Dikhand	ov tables	→ go to question 33
	Other		→ please describe in question 37
33.		within region v	validation of Ring comparison Basic Heading PPPs, did you
	Yes	→ go to questic	on 34
	No ·	→ go to questic	on 37

34.	What kind of problems did you encounter?
35.	Did you ask for assistance from your Regional Coordinator or the Global Office in order to solve these problems?
	Yes → go to question 36
	No → go to question 37
••	
36.	How do you assess the help provided by the Regional Coordinator or the Global Office in order to solve these problems?
	Good
	Neither good nor bad
	Bad
37.	For comments on questions related to validation of Ring comparison Basic Heading PPPs. For each comment - please refer to the question concerned.
	·

Validation of the results between all Ring countries

In this step the focus is on the validation process including <u>all regions</u> when working with Ring comparison Basic Heading PPPs and any other results after these have been calculated and distributed to the parties involved.

In general we like to have your comments on these questions. Where separate questions for comments are not specified - please use the textbox in the end of this subject area for this purpose.

38.	Everything taken into account, how well do you think that the between regions validation process for basic heading PPPs went?
	Very well
	Quite well
	Neither well nor poorly
	Quite poorly
	Very poorly
39.	What kind of diagnostic tables or data did you receive for this stage of the data analysis?
	Quaranta tables → go to question 40
	Dikhanov tables → go to question 40
	Other → please describe in question 44
40.	During the between regions validation of Ring comparison Basic Heading PPPs, did you encounter any problems?
	Yes → go to question 41
	No → go to question 44
41.	What kind of problems did you encounter?
42.	Did you ask for assistance from your Regional Coordinator or the Global Office in order to solve these problems?
	Yes → go to question 43
	No → go to question 44
43.	How do you assess the help provided by the Regional Coordinator or the Global Office in order to solve these problems?
	Good
	Neither good nor bad
	Bad
44.	For comments on questions related to between regions validation of Ring comparison Basic Heading PPPs. For each comment - please refer to the question concerned.

45. Thank for you for your contribution. Please return the filled in questionnaire using the e-mail address given in the front page.